#### MEDICAL BOARD STAFF REPORT

DATE REPORT ISSUED: May 23, 2024

ATTENTION: Members, Medical Board of California

SUBJECT: Administrative Summary

STAFF CONTACT: Reji Varghese, Executive Director

#### REQUESTED ACTION:

This report is intended to provide the Members with an update on the staffing, budget, and other administrative functions/projects occurring at the Medical Board of California (Board). No action is needed at this time.

#### **Administrative Updates:**

Board staff has had several meetings with interested parties regarding the Board, including but not limited to the following:

- ➤ Board staff had calls with Board President Dr. Randy W. Hawkins and Vice President Laurie Rose Lubiano, J.D., to discuss pending and ongoing projects and other meeting agendas.
- Board staff continues to hold meetings with Gloria Castro, Senior Assistant Attorney General.
- ➤ Board staff continues to meet with Health Quality Investigation Unit (HQIU) staff to discuss progress of investigation.
- ➤ Board staff participated in meetings with other Local, State, and National, organizations in discussing and deciding regulatory measures common to MBC and others. These organizations include but not limited to; Office of Attorney General (OAG), Department of Consumer Affairs (DCA), Department of Justice (DOJ), DEA-Diversion Group, San Diego Field Office, State Board of Pharmacy, State Board of Nursing, other healing arts Boards, California Department of Public Health, Department of Social Services, Department of Health Care Services, and Consumer Advocates, Federation of State Medical Boards (FSMB).
  - ✓ Meeting topics included but not limited to; California's Prescription Drug Monitoring Program CURES (Controlled Substance Utilization Review and Evaluation System), Physicians' Health and Wellness Program, Mexico Pilot Program and Physicians from Mexico, Hospice Fraud Task Force meeting,
    - IV compounding practice, *Mechanism to provide enforcement action* alerts, mutual information sharing, mechanism for mutual deconfliction and servicemember's Civil Relief Act (SCRA), etc.

#### **Staffing Update:**

The Board has 180.3 permanent full-time positions. The Board has a 12.8% vacancy rate, which equates to 23 vacant positions. The Board welcomed 5 new employees between February 1, 2024, and April 30, 2024. We are glad to have them join our team.

#### **Budget Update:**

The Board finished Fiscal Year (FY) 2022-23 with 2.0 months in reserve. SB 815 was signed into law by Governor Newson on September 30, 2023. As a result, the Board received a fee increase that took effect January 1, 2024. The Board anticipates that year-end revenues for the current fiscal year will be higher than the previous year. The Board took a \$10 million dollar loan in FY 2021-2022 and an \$8 million dollar loan in FY 2022-2023. Both loans were taken from other DCA funds with 24-month repayment periods. An additional loan with alternative repayment terms may be needed to ensure the Board's solvency while the fee increase takes effect. The Board diligently continues its efforts to evaluate spending and resource utilization to improve financial position and protect all Californians.

#### Media Relations/External Communications Update:

On February 12, 2024, the Board distributed an email to licensees (sent at the request of the California Department of Public Health) regarding the increase in the cases of measles confirmed in the U.S.

On February 21, 2024, the Board distributed an email to licensees (sent at the request of the California Department of Public Health) regarding the rise in <u>coccidioidomycosis cases in California</u>.

On March 13, 2024, the Board distributed an email to licensees (sent at the request of the California Department of Public Health) regarding the <u>substantial increase in reported TB cases</u> in California.

On March 19, 2024, the Board distributed an email to licensees regarding a <u>CURES update</u>, which goes into effect August 1, 2024.

On April 12, 2024, the Board distributed and email to licensees (sent at the request of the California Department of Public Health) regarding <u>lead poisoning linked to ointment purchased from Vietnam</u> (sent at the request of the California Department of Public Health), an update on the <u>shortage of long-acting benzathine penicillin G</u>, and a <u>recommendation for those with the measles to isolate</u> (sent at the request of the California Department of Public Health).

On May 16, 2024, Executive Director Reji Varghese spoke to the San Ramon Medical Center about the Board's mission, including its enforcement functions, mandated reporting requirements, and provided an update on recent law changes.

0758 - Medical Board Fund Analysis of Fund Condition Prepared 5.12.24 (Dollars in Thousands)

2024-25 Governor's Budget With FM 9 Projections	PY 2022-23	2	CY 2023-24	BY 2024-25	2	BY +1 2025-26	BY +2 026-27		BY +3 2027-28	2	BY +4 2028-29	2	BY +5 2029-30	2	BY +6 030-31	BY +7 031-32
BEGINNING BALANCE	\$ 6,606	\$	12,606	\$ 8,940	\$	22,627	\$ 18,409	\$	16,691	\$	17,550	\$	16,835	\$	14,435	\$ 10,236
Prior Year Adjustment	\$ 63	\$	-	\$ -	\$	-	\$ -	\$	-	\$	-	\$	-	\$	-	\$ 
Adjusted Beginning Balance	\$ 6,669	\$	12,606	\$ 8,940	\$	22,627	\$ 18,409	\$	16,691	\$	17,550	\$	16,835	\$	14,435	\$ 10,236
REVENUES, TRANSFERS AND OTHER ADJUSTMENTS																
Revenues																
4121200 - Delinquent fees	\$ 145	\$	155	\$ 186	\$	188	\$ 190	\$	192	\$	194	\$	196	\$	198	\$ 200
4121200 - Delinquent fees increase (effective 1/1/27)							\$ 8	\$	16	\$	16	\$	16	\$	16	\$ 16
4127400 - Renewal fees	\$ 57,156	\$	65,208	\$ 75,361	\$	76,115	\$ 76,876	\$	77,645	\$		\$	79,205	\$	79,997	\$ 80,797
4127400 - Renewal fees increase (effective 1/1/27)							\$ 3,473	\$	7,015		7,085		7,156	\$	7,228	\$ 7,300
4129200 - Other regulatory fees	\$ 585	\$	553	\$ 597	\$	603	\$ 609	\$	615	\$	621	\$	627	\$	634	\$ 640
4129400 - Other regulatory licenses and permits	\$ 11,399	\$	10,433	\$ 12,188	\$	12,310	\$ 12,433			\$	12,683		12,810		12,938	\$ 13,067
4129400 - Other reg licenses & permits increase (effective 1/1/27)							\$ 562		1,135		1,146		1,157		1,169	\$ 1,181
4163000 - Income from surplus money investments	\$ 375		567	331			\$ 522	,	540	\$	519		457		351	198
4171400 - Escheat of unclaimed checks and warrants	\$ 20	\$	25	25		25	25		25	,	25		25		25	25
4172500 - Miscellaneous revenues	\$	\$	4	11		11	11		11	,	11		11		11	11
4173000 - Penalty Assessments	\$ 45	\$	105	\$ 105	\$	105	\$ 105	\$	105	\$	105	\$	105	\$	105	\$ 105
Totals, Revenues	\$ 69,729	\$	77,050	\$ 88,804	\$	89,924	\$ 94,814	\$	99,856	\$	100,826	\$	101,765	\$	102,672	\$ 103,540
Transfers to Other Funds																
Loan Repayment per CS 14.00, Budget Act of 2021	\$ -	\$	-10,573	\$ -	\$	-	\$ -	\$	-	\$	_	\$	-	\$	-	\$ -
Loan from Vehicle Inspection and Repair Fund (0421 to Contingent Fund of the Medical Board of CA (0758) per Control Section 14.00, Budget Act of 2022	\$ 8,000	\$	=	\$ -	\$	-	\$ -	\$	-	\$	-	\$	-	\$	-	\$ -
Proposed CS 14.00 loan, Budget Act of 2023	\$ _	\$	6,000	\$ -	\$		\$ -	\$		\$	-	\$		\$	-	\$ _
Proposed Loan from High Polluter Repair or Removal Account (0582) to Contingent Fund of the Medical Board of CA (0758) per item 1111-011-0582, Budget Act of 2024	\$ -	\$	-	\$ 27,000	\$	-	\$ -	\$	-	\$	-	\$	-	\$	-	\$ -
Loan Repayment per CS 14.00, Budget Act of 2022	\$ -	\$	-	\$ -8,643	\$	-	\$ -	\$	-	\$	-	\$	-	\$	-	\$ -
Loan Repayment per CS 14.00, Budget Act of 2023	\$ -	\$	-	\$ -6,021	\$	-	\$ -	\$	-	\$	-	\$	-	\$	-	\$ -
Proposed Loan Repayment to High Polluter Repair or Removal Account (0582) from Contingent Fund of the Medical Board of CA (0758) per item 1111-011-0582, Budget Act of 2024	\$ -	\$	-	\$ -	\$	-4,860	\$ -4,716	\$	-4,573	\$	-4,430	\$	-4,287	\$	-4,143	\$ -4,001
Totals, Transfers and Other Adjustments	\$ 8,000	\$	-4,573	\$ 12,336	\$	-4,860	\$ -4,716	\$	-4,573	\$	-4,430	\$	-4,287	\$	-4,143	\$ -4,001
TOTALS, REVENUES, TRANSFERS AND OTHER ADJUSTMENTS	\$ 77,729	\$	72,477	\$ 101,140	\$	85,064	\$ 90,098	\$	95,283	\$	96,396	\$	97,478	\$	98,529	\$ 99,539
TOTAL RESOURCES	\$ 84,398	\$	85,083	\$ 110,080	\$	107,691	\$ 108,506	\$	111,974	\$	113,946	\$	114,313	\$	112,964	\$ 109,775
Expenditures:																
1111 Department of Consumer Affairs Regulatory Boards, Bureaus, Divisions (State Operations)	\$ 66,178	\$	71,026	\$ 84,073	\$	86,478	\$ 89,072	\$	91,744	\$	94,497	\$	97,332	\$	100,252	\$ 103,259
Estimated Overcollection of Reimbursements	\$ _	\$	_	\$ -2.000	\$	-2.060	\$ -2.122	\$	-2.185	\$	-2.251	\$	-2.319	\$	-2.388	\$ -2.460
9892 Supplemental Pension Payments (State Operations)	\$ 685	\$	685	\$ 515			\$ -,	\$	2,100	\$	-	\$	2,017	\$	-,	\$ -
9900 Statewide General Administrative Expenditures (Pro Rata) (State Operations)	\$	\$	4,432	4,865			\$ 4,865	\$	4,865	\$	4,865	\$	4,865	\$	4,865	\$ 4,865
TOTALS, EXPENDITURES AND EXPENDITURE ADJUSTMENTS	\$ 71,792	\$	76,143	\$ 87,453	\$	89,283	\$ 91,815	\$	94,424	\$	97,111	\$	99,878	\$	102,729	\$ 105,664
FUND BALANCE																
Reserve for economic uncertainties	\$ 12,606	\$	8,940	\$ 22,627	\$	18,409	\$ 16,691	\$	17,550	\$	16,835	\$	14,435	\$	10,236	\$ 4,111
Months in Reserve	2.0		1.2	3.0		2.4	2.2		2.2		2.1		1.7		1.2	0.5
Name .																

#### NOTES:

- 1. Assumes workload and revenue projections are realized in BY+1 and ongoing.

- 1. Assumes workload and revenue projections are realized in BY+1 and ongoing.
  2. Includes fee increase effective 1/1/2027.
  3. Expenditure growth projected at 3% beginning BY+1.
  4. Control Section 14.00 loan interest is estimated based on the rate accruing in the Pooled Money Investment Fund at the time of each loan.
  5. Expenditures include estimated overcollection of reimbursements.
  6. PY 2022-23 Expenditures include reimbursements.
  7. SB-815 Leg BCP Included in BY 2024-25 and ongoing.

Department of Consumer Affairs Expenditure Projection Report Medical Board of California

Fiscal Month 9 Fiscal Year: 2023 - 2024

#### PERSONAL SERVICES

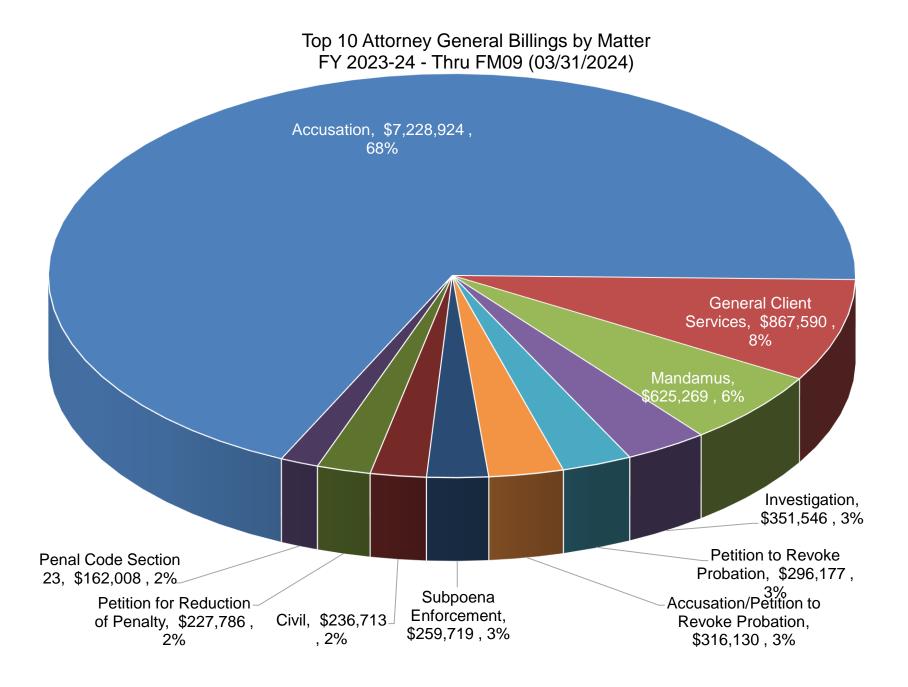
Fiscal Code	Line Item	FY 20-21	FY 21-22	FY 22-23	FY 23-24	FY 23-24	Year End	Balance
		Actuals	Actuals	Actuals	Budget	YTD +	Projection	
						Encumb		
5100 PERM	ANENT	\$10,130,916	\$11,792,907	\$11,570,405	\$14,218,000	\$8,917,700	\$12,131,505	\$2,086,495
POSITIONS								
5100 TEMP	ORARY	\$356,702	\$268,696	\$425,867	\$756,000	\$374,061	\$613,524	\$142,476
POSITIONS								
F405 F400 F	DED DIEM	<b>\$000.054</b>	£4.00.000	<b>#400.05</b> 0	<b>\$70,000</b>	<b>\$004.545</b>	<b>#205 000</b>	<b>#</b> 000 000
5105-5108 F	•	\$208,951	\$169,939	\$199,256	\$76,000	\$204,515	\$305,000	-\$229,000
OVERTIME,	& LUMP SUM							
		· ·						
5150 STAFF	BENEFITS	\$5,897,062	\$6,587,664	\$6,888,363	\$8,712,000	\$5,752,818	\$7,890,844	\$821,156
		T .					1 .	
PERSONAL	SERVICES	\$16,593,632	\$18,819,206	\$19,083,890	\$23,762,000	\$15,249,095	\$20,940,873	\$2,821,127
OPERATING	EXPENSES & E	QUIPMENT						
F: 10 1	1	E)/ 00 04	E)/ 04 00	E)/ 00 00	E)/ 00 04	E\/ 00 04		
Fiscal Code	Line Item	FY 20-21	FY 21-22	FY 22-23	FY 23-24	FY 23-24	Year End	Balance
		Actuals	Actuals	Actuals	Budget	YTD +	Projection	
FOOA OFNE	DAL EVENICE	<b>#</b> 504.450	<b>#450 404</b>	<b>#</b> F00 000	<b>#</b> 404.000	Encumb	<b>#540.454</b>	<b>6447.454</b>
5301 GENE	RAL EXPENSE	\$564,452	\$452,181	\$526,009	\$431,000	\$339,578	\$548,151	-\$117,151
F202 DDINT	NO	<b>6242.022</b>	¢4.00 700	¢200 504	¢0.44.000	<b>6207 477</b>	¢244.077	¢70.677
5302 PRINTI	NG	\$342,930	\$169,798	\$298,594	\$241,000	\$307,177	\$314,677	-\$73,677

Fiscal Code	Line Item	FY 20-21	FY 21-22	FY 22-23	FY 23-24	FY 23-24	Year End	Balance
		Actuals	Actuals	Actuals	Budget	YTD +	Projection	
						Encumb		
5304 COMM	UNICATIONS	\$96,564	\$77,305	\$115,493	\$120,000	\$64,933	\$99,371	\$20,629
5306 POSTA	(GE	\$45,995	\$108,278	\$84,819	\$56,000	\$52,074	\$95,166	-\$39,166
							T .	
5308 INSUR	ANCE	\$9,429	\$6,495	\$11,558	\$3,000	\$13,743	\$16,673	-\$13,673
							ı .	
53202-204 II	N STATE	\$4,913	\$7,940	\$23,697	\$45,000	\$25,644	\$34,510	\$10,490
TRAVEL								
		4-5	40	<b>A.</b>	4-2	<b>A a</b>	4.	40
	OUT OF STATE	\$0	\$2,550	\$1,115	\$0	<b>\$0</b>	\$0	<b>\$</b> 0
TRAVEL								
		400 500	40.000	40.000	400.000	40	40	<b>450 005</b>
5322 TRAINI	NG	\$22,520	\$2,275	\$6,222	\$63,000	\$6,775	\$6,775	\$56,225
				<b>*</b>	<b>*</b> * * * * * * * * * * * * * * * * * *	<b>*</b> • • • • • • • • • • • • • • • • • • •		****
5324 FACIL	IIIES	\$1,199,894	\$1,264,474	\$1,308,393	\$1,043,000	\$1,271,445	\$1,306,045	-\$263,045
E2402 E2402	C/D CEDVICES	¢24 000 200	¢20 242 064	\$46 6EE 000	¢40.767.000	¢44 720 040	¢47,000,400	COCC EOO
(INTERNAL)	3 C/P SERVICES	\$21,000,300	\$20,313,961	\$16,655,000	\$18,767,000	\$11,738,840	\$17,900,402	\$866,598
5340310000	Legal - Attorney General	\$18,481,646	\$17,704,573	\$14,791,606	\$16,941,000	\$10,379,902	\$15,568,084	\$1,372,916
5340320000	Office of Adminis Hearings	\$2,386,796	\$2,590,184	\$1,860,009	\$1,750,000	\$1,358,938	\$2,329,518	-\$579,518
								<b></b>
53404-53405 (EXTERNAL)	C/P SERVICES	\$3,891,800	\$4,262,694	\$4,118,786	\$3,212,000	\$3,041,242	\$3,987,178	-\$775,178
`	<u></u>	<b>#0.000.040</b>	<b>#0.000.005</b>	<b>CO 470 004</b>	ФО.	Φ4 440 400	<b>#0.000.000</b>	<b>#0.000.000</b>
5340540001	Evidence/ Witness Fees	\$2,236,948	\$2,608,835	\$2,176,601	\$0	\$1,410,463	\$2,200,000	-\$2,200,000

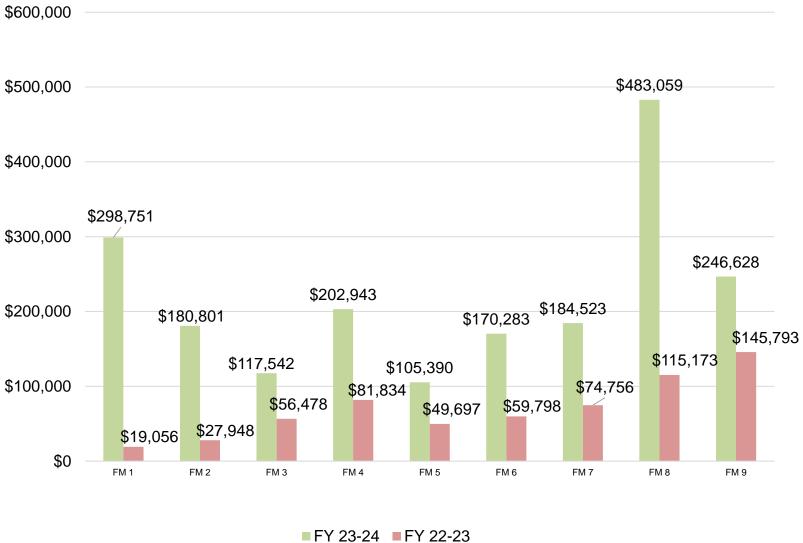
	DOI - HQIU consumer Client	Actuals  \$24,990,396  \$20,179,883	Actuals \$27,291,215	Actuals \$28,659,416	Budget <b>\$34,759,000</b>	YTD + Encumb \$24,729,750	Projection	•
PRORATA 5342500040 5342500055 Co	DOI - HQIU consumer Client			\$28,659,416	\$34,759,000		\$20 074 7CQ	<b>A</b>
PRORATA 5342500040 5342500055 Co	DOI - HQIU consumer Client			\$28,659,416	\$34,759,000	\$24 729 750	¢20 074 762	<b>*</b>
5342500040 5342500055 Co	onsumer Client	\$20,179,883				Ψ24,123,130	\$30,874,762	\$3,884,238
5342500055 C	onsumer Client	\$20,179,883						
			\$21,661,620	\$23,541,160	\$28,632,000	\$20,328,000	\$24,747,762	\$3,884,238
	ervs Div CCSD	\$4,727,607	\$5,532,130	\$5,022,448	\$6,014,000	\$4,322,250	\$6,014,000	\$0
5342 DEPART	MENTAL	\$34,997	\$43,327	\$45,097	\$5,000	\$26,306	\$45,000	-\$40,000
SERVICES	MENTAL	ψ04,001	Ψ+3,321	Ψ+3,031	ψ5,000	Ψ20,300	ψ43,000	-ψ-το,σσσ
5344 CONSOLI CENTERS	IDATED DATA	\$266,296	\$224,963	\$286,949	\$287,000	\$51,375	\$290,000	-\$3,000
5346 INFORMA	_	\$152,859	\$117,724	\$86,551	\$167,000	\$104,313	\$110,455	\$56,545
TECHNOLOGY	(							
5362-5368 EQ	UIPMENT	\$320,999	\$139,339	\$133,778	\$154,000	\$523,389	\$677,389	-\$523,389
								•
5390 OTHER IT	TEMS OF	\$13,919	\$38,204	\$63,810	\$7,000	\$50,798	\$66,184	-\$59,184
54 SPECIAL IT EXPENSE	TEMS OF	\$14,513	\$13,691	\$227,000	\$0	\$71,396	\$78,500	-\$78,500
57 INTERNAL (	COST	-\$600,126	-\$861,000	-\$859,020	\$0	-\$404,514	-\$861,000	\$861,000
	Internal Cost Recovery	\$0	\$0	-\$859,020	\$0	-\$404,514	-\$861,000	\$861,000

Fiscal Code	Line Item	FY 20-21	FY 21-22	FY 22-23	FY 23-24	FY 23-24	Year End	Balance
		Actuals	Actuals	Actuals	Budget	YTD +	Projection	
						Encumb		
<b>OPERATING</b>	EXPENSES &	\$52,372,647	\$53,675,414	\$51,793,267	\$59,360,000	\$42,014,262	\$56,451,238	\$2,908,762
<b>EQUIPMENT</b>	<b>=</b>							
OVERALL T	OTALS	\$68,966,279	\$72,494,620	\$70,877,158	\$83,122,000	\$57,263,355	\$77,392,111	\$5,729,889
Fiscal Code	Line Item	FY 20-21	FY 21-22	FY 22-23	FY 23-24	FY 23-24	Year End	Balance
		Actuals	Actuals	Actuals	Budget	YTD +	Projection	
						Encumb		
<b>57 INTERNA</b>	L COST	-\$600,126	-\$861,000	-\$861,000				
RECOVERY								
REIMBURSI	MENTS	-\$2,575,349	-\$2,845,528	-\$3,837,655	-\$384,000	-\$4,240,125	-\$5,559,754	\$5,175,754
NET TOTALS	S	\$65,790,804	\$68,788,092	\$66,178,503	\$82,738,000	\$57,263,355	\$71,832,357	\$10,905,643

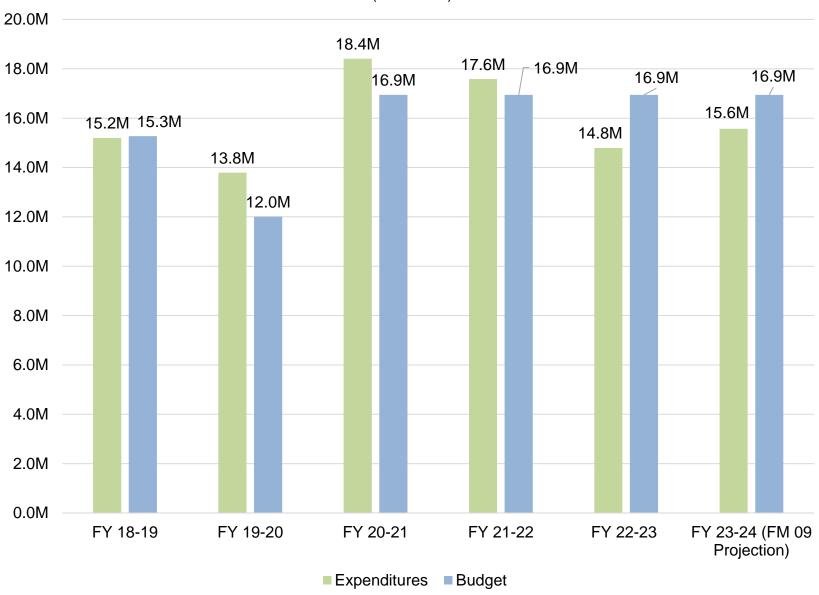
Surplus 13.18%



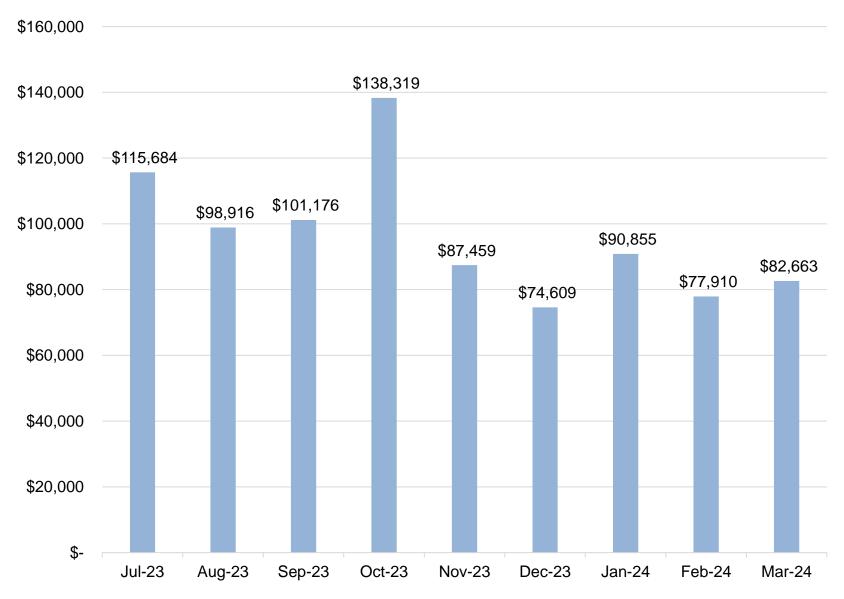
#### Cost Recovery Comparison FY 23-24 (CY) & FY 22-23



## Attorney General Expenditure vs Budget FY 2023-24 FM09 (In Millions)



#### Attorney General - General Client Services Expenditure FY 2023-24 FM 09



## MEDICAL BOARD OF CALIFORNIA ATTORNEY GENERAL BILLING Agenda Item 6D FISCAL YEAR 2023-24/ FISCAL MONTH 09: LICENSING

July	Number of Hours	Rate	Amount
Attorney Services	5.50	\$ 220.00	\$ 1,210.00
			\$ 1,210.00
August	Number of Hours	Rate	Amount
Attorney Services	6.50	\$ 220.00	\$ 1,430.00
			\$ 1,430.00
September	Number of Hours	Rate	Amount
Attorney Services	8.50	\$ 220.00	\$ 1,870.00
			\$ 1,870.00
October	Number of Hours	Rate	Amount
Attorney Services	3.75	\$ 220.00	\$ 825.00
			\$ 825.00
November	Number of Hours	Rate	Amount
Attorney Services	5.50	\$ 220.00	\$ 1,210.00
			\$ 1,210.00
December	Number of Hours	Rate	Amount
Attorney Services	5.75	\$ 220.00	\$ 1,265.00
			\$ 1,265.00
January	Number of Hours	Rate	Amount
Attorney Services	5.75	\$ 220.00	\$ 1,265.00
			\$ 1,265.00
February	Number of Hours	Rate	Amount
Attorney Services	10.00	\$ 220.00	\$ 2,200.00
			\$ 2,200.00
March	Number of Hours	Rate	Amount
Attorney Services	10.00	\$ 220.00	\$ 2,200.00
			\$ 2,200.00

## MEDICAL BOARD OF CALIFORNIA ATTORNEY GENERAL BILLING Agenda Item 6D FISCAL YEAR 2023-24/ FISCAL MONTH 09: LICENSING

Total Budget	\$ 20,000.00
<b>Total Attorney Services</b>	\$ 13,475.00
Total Paralegal Services	\$ -
Total Auditor/Analyst	\$ -
Total Special Agent	\$ -
Total Cost of Suit	\$ -
<b>Total Expenses</b>	\$ 13,475.00
Surplus/Deficit	\$ 6,525.00

# MEDICAL BOARD OF CALIFORNIA ATTORNEY GENERAL BILLING Agenda Item 6D

FISCAL YE	EAR 2023-24/ FISCA	L MON	ITH 09: ENFORC	EME	ENT
July	Number of Hours		Rate		Amount
Attorney Services	4578.25	\$	220.00	\$	1,007,215.00
Paralegal Services	702.75	\$	205.00	\$	144,063.75
Auditor/Analyst Services	88.5	\$	195.00	\$	17,257.50
				\$	1,168,536.25
August	Number of Hours		Rate		Amount
Attorney Services	5429.25	\$	220.00	\$	1,194,435.00
Paralegal Services	859	\$	205.00	\$	176,095.00
Auditor/Analyst Services	120.25	\$	195.00	\$	23,448.75
Cost of Suit				\$	10,644.70
				\$	1,404,623.45
September	Number of Hours		Rate		Amount
Attorney Services	4843.25	\$	220.00	\$	1,065,515.00
Paralegal Services	795.25	\$	205.00	\$	163,026.25
Auditor/Analyst Services	144.25	\$	195.00	\$	28,128.75
				\$	1,256,670.00
October	Number of Hours		Rate		Amount
Attorney Services	5317.75	\$	220.00	\$	1,169,905.00
Paralegal Services	924.00	\$	205.00	\$	189,420.00
Auditor/Analyst Services	206.25	\$	195.00	\$	40,218.75
Cost of Suit				\$	23,510.66
				\$	1,423,054.41
November	Number of Hours		Rate		Amount
Attorney Services	4708.50	\$	220.00	\$	1,035,870.00
Paralegal Services	764.50	\$	205.00	\$	156,722.50
Auditor/Analyst Services	150.75	\$	195.00	\$	29,396.25

Cost of Suit

11,398.88 1,233,387.63

### MEDICAL BOARD OF CALIFORNIA ATTORNEY GENERAL BILLING Agenda Item 6D FISCAL YEAR 2023-24/ FISCAL MONTH 09: ENFORCEMENT

December	Number of Hours	Rate	Amount
Attorney Services	4404.00	\$ 220.00	\$ 968,880.00
Paralegal Services	616.25	\$ 205.00	\$ 126,331.25
Auditor/Analyst Services	130.50	\$ 195.00	\$ 25,447.50
Special Agent Services	0.00	\$ 150.00	\$ -
Cost of Suit			\$ 10,590.90
			\$ 1,131,249.65

January	Number of Hours	Rate	Amount
Attorney Services	5185.75	\$ 220.00	\$ 1,140,865.00
Paralegal Services	860.00	\$ 205.00	\$ 176,300.00
Auditor/Analyst Services	191.00	\$ 195.00	\$ 37,245.00
Cost of Suit			\$ -
			\$ 1,354,410.00

February	Number of Hours	Rate	Amount
Attorney Services	5066.25	\$220.00	\$ 1,114,575.00
Paralegal Services	858.50	\$205.00	\$ 175,992.50
Auditor/Analyst Services	133.50	\$195.00	\$ 26,032.50
		•	\$ 1.316.600.00

March	Number of Hours	Rate	Amount
Attorney Services	5241.50	\$220.00	1,081,080.00
Paralegal Services	788.00	\$205.00	169,073.75
Auditor/Analyst Services	131.75	\$195.00	27,251.25
Cost of Suit		;	-
		(	1,277,405.00

Total Budget	\$ 16,871,000.00
<b>Total Attorney Services</b>	\$ 9,778,340.00
Total Paralegal Services	\$ 1,477,025.00
Total Auditor/Analyst	\$ 254,426.25
Total Special Agent	\$ -
Total Cost of Suit	\$ 56,145.14
Total Expenses	\$ 11,565,936.39
Surplus/Deficit	\$ 5,305,063.61

## MEDICAL BOARD OF CALIFORNIA ATTORNEY GENERAL BILLING Agenda Item 6D FISCAL YEAR 2023-24/ FISCAL MONTH 09: MIDWIFERY

July	Number of Hours	Rate	Amount
Attorney Services	13.5	\$ 220.00	\$ 2,970.00
Paralegal Services	4.5	\$ 205.00	\$ 922.50
Auditor/Analyst Services	4	\$ 195.00	\$ 780.00
			\$ 4,672.50
August	Number of Hours	Rate	Amount
Attorney Services	53	\$ 220.00	\$ 11,660.00
Paralegal Services	2.75	\$ 205.00	\$ 563.75
			\$ 12,223.75
September	Number of Hours	Rate	Amount
Attorney Services	10.00	\$ 220.00	\$ 2,200.00
Paralegal Services	0.50	\$ 205.00	\$ 102.50
Auditor/Analyst Services	0.25	\$ 195.00	\$ 48.75
			\$ 2,351.25
October	Number of Hours	Rate	Amount
Attorney Services	9.00	\$ 220.00	\$ 1,980.00
			\$ 1,980.00
November	Number of Hours	Rate	Amount
Attorney Services	5.00	\$ 220.00	\$ 1,100.00
Paralegal Services	0.25	\$ 205.00	\$ 51.25
Auditor/Analyst Services	4.00	\$ 195.00	\$ 780.00
			\$ 1,931.25
December	Number of Hours	Rate	Amount
Attorney Services	8.75	\$ 220.00	\$ 1,925.00
Paralegal Services	0.00	\$ 205.00	\$ -
Auditor/Analyst Services	0.00	\$ 195.00	\$ -
			\$ 1,925.00
January	Number of Hours	Rate	Amount
Attorney Services	20.25	\$ 220.00	\$ 4,455.00
Paralegal Services	4.25	\$ 205.00	\$ 871.25
Auditor/Analyst Services	0.25	\$ 195.00	\$ 48.75

## MEDICAL BOARD OF CALIFORNIA ATTORNEY GENERAL BILLING Agenda Item 6D FISCAL YEAR 2023-24/ FISCAL MONTH 09: MIDWIFERY

February	Number of Hours	Rate	Amount						
Attorney Services	12.25	\$220.00	\$	2,695.00					
Paralegal Services	0.50	\$205.00	\$	102.50					
		-	\$	2,797.50					

March	Number of Hours	Rate	Amount
Attorney Services	7.75	\$220.00	\$ 1,705.00
Paralegal Services	2.00	\$205.00	\$ 410.00
Auditor/Analyst Services	0.00	\$195.00	\$ -
		-	\$ 2,115.00

Total Budget	\$ 50,000.00
<b>Total Attorney Services</b>	\$ 30,690.00
Total Paralegal Services	\$ 3,023.75
Total Auditor/Analyst	\$ 1,657.50
Total Special Agent	\$ -
Total Cost of Suit	\$ -
Total Expenses	\$ 35,371.25
Surplus/Deficit	\$ 14,628.75

NAMES	J	ULY	<b>A</b>	AUG	S	EPT	C	СТ	N	IOV	D	EC	J	IAN	F	ЕВ	N	//AR	Al	PRIL	N	ΙΑΥ	J	UNE	YTD			
MR. BROOKS -																												
Per diem	\$	-	\$	300	\$	-	\$	-	\$	200	\$	-	\$	-	\$	-	\$	-	\$	-	\$	-	\$	-	\$	500		
Travel	\$	-	\$	-	\$	-	\$	-	\$	-	\$	-	\$	-	\$	-	\$	-	\$	-	\$	-	\$	-	\$	-		
Total-Mr. Brooks	\$	-	\$	300	\$	-	\$	-	\$	200	\$	-	\$	-	\$	-	\$	-	\$	-	\$	-	\$	-	\$	500		
Dr. BHOLAT -																												
Per diem	\$	-	\$	-	\$	-	\$	-	\$	-	\$	-	\$	-	\$	-	\$	-	\$	-	\$	-	\$	-	\$	-		
Travel	\$	-	\$	-	\$	-	\$	-	\$	-	\$	-	\$	-	\$	-	\$	-	\$	-	\$	-	\$	-	\$	-		
Total-Dr. Bholat	\$	-	\$	-	\$	-	\$	-	\$	-	\$	-	\$	-	\$	-	\$	-	\$	-	\$	-	\$	-	\$	-		
Dr. DHINGRA																												
Per Diem																	\$	800	\$	800					\$	1,600		
Travel																							1		\$	-		
Total-Dr. Dhingra	\$	-	\$	-	\$	-	\$	-	\$	-	\$	-	\$	-	\$	-	\$	800	\$	800	\$	-	\$	-	\$	1,600		
DR. GNANADEV -																												
Per diem	\$	-	\$	-	\$	-	\$	-	\$	-	\$	-	\$	-	\$	-	\$	-	\$	-	\$	-	\$	-	\$	-		
Travel	\$	-	\$	-	\$	-	\$	-	\$	-	\$	-	\$	-	\$	-	\$	-	\$	-	\$	-	\$	-	\$	-		
Total-Dr. Gnanadev	\$	-	\$	-	\$	-	\$	-	\$	-	\$	-	\$	-	\$	-	\$	-	\$	-	\$	-	\$	-	\$	-		
DR. HAWKINS -																												
Per diem	\$ 1	1,600	\$ 1	1,200	\$	300	\$ 1	,000	\$ 1	,400	\$	-	\$	-	\$	-	\$	-	\$	-	\$	-	\$	-	\$	5,500		
Travel	\$	-	\$	-	\$	-	\$	-	\$	-	\$	-	\$	-	\$	-	\$	-	\$	-	\$	-	\$	-	\$	-		
Total-Dr. Hawkins	\$ ^	1,600	\$ 1	1,200	\$	300	\$ 1	,000	\$ 1	,400	\$	-	\$	-	\$	-	\$	-	\$	-	\$	-	\$	-	\$	5,500		
DR. HEALZER -																												
Per diem	\$	-	\$	-	\$	-	\$	-	\$	-	\$	-	\$	-	\$	-	\$	-	\$	-	\$	-	\$	-	\$	-		
Travel	\$	-	\$	-	\$	-	\$	-	\$	-	\$	-	\$	-	\$	-	\$	-	\$	-	\$	-	\$	-	\$	-		
Total-Dr. Healzer	\$	-	\$	-	\$	-	\$	-	\$	-	\$	-	\$	-	\$	-	\$	-	\$	-	\$	-	\$	-	\$	-		
MS. JEONG -																												
Per diem	\$	-	\$	-	\$	-	\$	-	\$	-	\$	-	\$	-	\$	-	\$	-	\$	-	\$	-	\$	-	\$	-		
Travel	\$	-	\$	-	\$	-	\$	-	\$	-	\$	-	\$	-	\$	-	\$	-	\$	-	\$	-	\$	-	\$	-		
Total-Ms. Jeong	\$	-	\$	-	\$	-	\$	-	\$	-	\$	-	\$	-	\$	-	\$	-	\$	-	\$	-	\$	-	\$	-		
MS. LAWSON -																												
Per diem	\$	-	\$ 1	1,500	\$	-	\$	-	\$	-	\$	-	\$	-	\$	-	\$	-	\$	-	\$	-	\$	-	\$	1,500		
Travel	\$		\$	-	\$	-	\$	-	\$	-	\$	-	\$		\$	-	\$	-	\$	-	\$	_	\$	-	\$	_		
Total-Ms. Lawson	\$	-	\$ 1	1,500	\$	-	\$	-	\$	-	\$	-	\$	-	\$	-	\$	-	\$	-	\$	-	\$	-	\$	1,500		
MS. LUBIANO -																												
Per diem	\$ 1	1,100	\$	-	\$	600	\$	800	\$ 1	,200	\$	700	\$	500		,200	\$	-	\$	-	\$	-	\$	-	\$	6,100		
Travel	\$	-	\$	-	\$	-	\$	-	\$	-	\$	-	\$	-	\$	-	\$	-	\$	-	\$	-	\$	-	\$	-		

#### Board Members' Expenditures - Per Diem/Travel July 1, 2023 - June 30, 2024

NAMES	JULY	AUG	SEPT	ОСТ	NOV	DEC	JAN	FEB	MAR	APRIL	MAY	JUNE	YTD
Total-Ms. Lubiano	\$ 1,100	\$ -	\$ 600	\$ 800	\$ 1,200	\$ 700	\$ 500	\$ 1,200	\$ -	\$ -	\$ -	\$ -	\$ 6,100

#### Board Members' Expenditures - Per Diem/Travel July 1, 2023 - June 30, 2024

NAMES	J	ULY	P	AUG	S	EPT	C	СТ	N	OV	DEC	JAN	ı	FEB	N	<b>IAR</b>	Al	PRIL	MAY		J	UNE	YTD
DR.MAHMOOD -																							
Per diem	\$	-	\$	-	\$	-	\$	-	\$	-	\$ -	\$ -	\$	-	\$	-	\$	-	\$	-	\$	-	\$ -
Travel	\$	-	\$	-	\$	-	\$	-	\$	-	\$ -	\$ -	\$	-	\$	-	\$	-	\$	-	\$	-	\$ -
Total-Dr. Mahmood	\$	-	\$	-	\$	-	\$	-	\$	-	\$ -	\$ -	\$	-	\$	-	\$	-	\$	-	\$	-	\$ -
MR. RYU -																							
Per diem	\$	-	\$	-	\$	-	\$	-	\$	-	\$ -	\$ -	\$	-	\$	-	\$	-	\$	-	\$	-	\$ -
Travel	\$	-	\$	-	\$	-	\$	-	\$	-	\$ -	\$ -	\$	-	\$	-	\$	-	\$	-	\$	-	\$ -
Total-Mr. Ryu	\$	-	\$	-	\$	-	\$	-	\$	-	\$ -	\$ -	\$	-	\$	-	\$	-	\$	-	\$	-	\$ -
DR. THORP -																							
Per diem	\$	-	\$	-	\$	-	\$	700	\$	-	\$ -	\$ 600	\$	-	\$	900	\$	-	\$	-	\$	-	\$ 2,200
Travel	\$	-	\$	-	\$	-	\$	-	\$	-	\$ -	\$ -	\$	-			\$	-	\$	-	\$	-	\$ -
Total-Dr. Thorp	\$	-	\$	-	\$	-	\$	700	\$	-	\$ -	\$ 600	\$	-	\$	900	\$	-	\$	-	\$	-	\$ 2,200
DR. TSAI -																							
Per diem	\$	-	\$	300	\$	-	\$	-	\$	-	\$ -	\$ -	\$	200	\$	100	\$	-	\$	-	\$	-	\$ 600
Travel	\$	-	\$	-	\$	-	\$	-	\$	-	\$ -	\$ -	\$	-	\$	-	\$	-	\$	-	\$	-	\$ -
Total-Dr. Tsai	\$	-	\$	300	\$	-	\$	-	\$	-	\$ -	\$ -	\$	200	\$	100	\$	-	\$	-	\$	-	\$ 600
MR. WATKINS -																							
Per diem	\$ 1	1,300	\$ 1	1,400	\$	600	\$	800	\$ 2	,100	\$ 900	\$ 700	\$	1,600	\$	600	\$	800	\$	-	\$	-	\$ 10,800
Travel	\$	-	\$	-	\$	-	\$	-	\$	-	\$ -	\$ -	\$	-	\$	-	\$	-	\$	-	\$	-	\$ -
Total-Mr. Watkins	\$ 1	1,300	\$	1,400	\$	600	\$	800	\$ 2	2,100	\$ 900	\$ 700	\$	1,600	\$	600	\$	800	\$	-	\$	-	\$ 10,800
DR. YIP -																							
Per diem	\$	-	\$	-	\$	-	\$	-	\$	-	\$ -	\$ -	\$	-	\$	-	\$	-	\$	-	\$	-	\$ -
Travel	\$	-	\$	-	\$	-	\$	-	\$	-	\$ -	\$ -	\$	-	\$	-	\$	-	\$	-	\$	-	\$ -
Total-Dr. Yip	\$	-	\$	-	\$	-	\$	-	\$	-	\$ -	\$ -	\$	-	\$	-	\$	-	\$	-	\$	-	\$ -

As of May 2024

TOTAL PER DIEM BUDGETED \$ 32,000

TOTAL PER DIEM \$ 28,800

TOTAL TRAVEL \$ -

TOTAL \$ 28,800